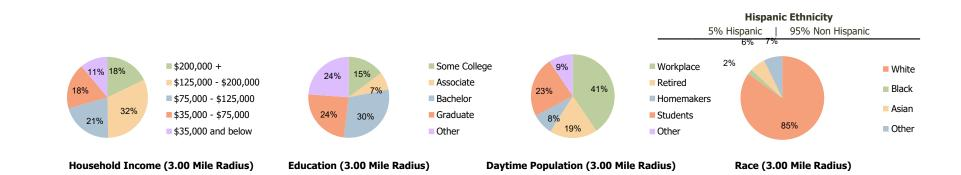
# BRIXMOR

## Demographic Summary Report

2020 Census, 2023 Estimates & 2028 Projections Calculated using TAS Retrieval

<b>Barn Plaza</b> Doylestown, PA	1.00 Mile Radius	3.00 Mile Radius	5.00 Mile Radius
Current Year Demographics			
Current Population	3,940	48,218	116,381
Total Daytime Pop	5,115	54,640	114,382
Workplace Pop	1,865	22,125	45,130
Average Household Income	\$159,388	\$153,059	\$141,115
Average Disposable Income	\$106,497	\$109,706	\$102,865
Total Households	1,081	16,885	42,734
Median Home Value	\$681,289	\$630,765	\$562,453
College (4+)	38.0%	54.3%	52.2%
Total Consumer Spending/Capita (Weekly)	\$497	\$491	\$483
Population per Household	2.13	2.01	2.47
% of Households with Children	25.2%	33.5%	30.4%
2028 Demographic Projections			
Projected Population	3,966	48,956	119,565
Projected 5 Year Annual Growth Rate (Pop)	0.1%	0.3%	0.5%



## BRIXMOR

## **Demographic Summary Report**

2020 Census, 2023 Estimates & 2028 Projections Calculated using TAS Retrieval

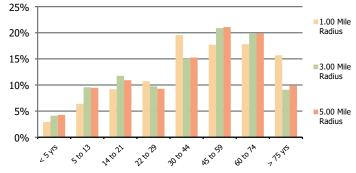
**Barn Plaza** Doylestown, PA

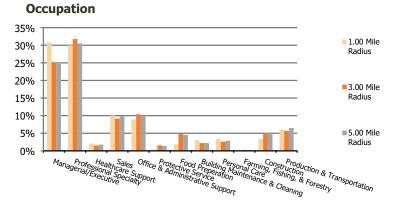
1.00 Mile Radius

3.00 Mile Radius

5.00 Mile Radius







Current Estimated Population	3,940	48,218	116,381
5 2010 Census Population	3,355	36,496	100,116
2000 Census Population	3,306	33,541	90,855
Historical Annual Growth 2000 to 2010	0.1%	0.8%	1.0%
Estimated Annual Growth 2010 to 2023	1.2%	2.1%	1.1%
Projected Annual Growth 2023 to 2028	0.1%	0.3%	0.5%
<u>.</u>			
Hispanic or Latino Population	5%	5%	5%
Non Hispanic or Latino Population	95%	95%	95%
White	84.5%	84.8%	84.9%
White Black or African American	84.5% 5.8%	84.8% 2.0%	84.9% 1.9%
White			
White Black or African American	5.8%	2.0%	1.9%