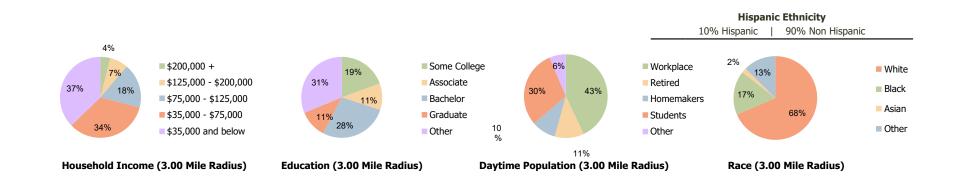
BRIXMOR

Demographic Summary Report

2020 Census, 2023 Estimates & 2028 Projections Calculated using TAS Retrieval

New Centre Market Wilmington, NC	1.00 Mile Radius	3.00 Mile Radius	5.00 Mile Radius
Current Year Demographics			
Current Population	8,551	62,019	142,531
Total Daytime Pop	12,618	89,494	196,530
Workplace Pop	6,757	38,444	88,308
Average Household Income	\$46,658	\$65,108	\$80,945
Average Disposable Income	\$40,469	\$53,948	\$63,556
Total Households	4,213	27,446	62,679
Median Home Value	\$232,651	\$318,131	\$360,614
College (4+)	33.7%	38.7%	41.3%
Total Consumer Spending/Capita (Weekly)	\$352	\$372	\$384
Population per Household	2.13	2.01	2.47
% of Households with Children	14.5%	17.4%	21.3%
2028 Demographic Projections			
Projected Population	8,295	62,078	147,636
Projected 5 Year Annual Growth Rate (Pop)	-0.6%	0.0%	0.7%



BRIXMOR

Demographic Summary Report

2020 Census, 2023 Estimates & 2028 Projections Calculated using TAS Retrieval

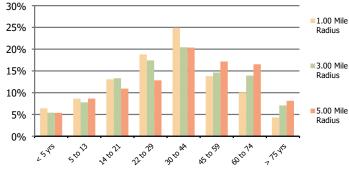
New Centre Market Wilmington, NC

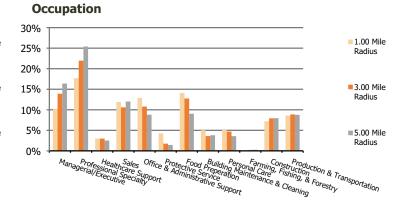
1.00 Mile Radius

3.00 Mile Radius

5.00 Mile Radius

Population by Age Range





Current Estimated Population	8,551	62,019	142,531
5 2010 Census Population	8,185	31,506	80,200
2000 Census Population	5,766	27,631	70,813
Historical Annual Growth 2000 to 2010	3.6%	1.3%	1.3%
Estimated Annual Growth 2010 to 2023	0.3%	5.2%	4.4%
Projected Annual Growth 2023 to 2028	-0.6%	0.0%	0.7%
.0			
Hispanic or Latino Population	14%	10%	8%
Hispanic or Latino Population Non Hispanic or Latino Population	14% 86%	10% 90%	8% 92%
White			
White Black or African American	86%	90%	92%
White	86% 55.7%	90% 68.5%	92% 70.9%