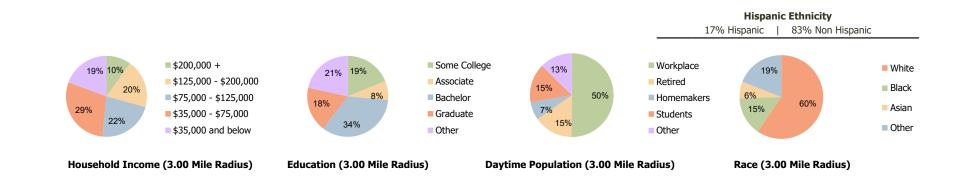
BRIXMOR

Demographic Summary Report

2020 Census, 2023 Estimates & 2028 Projections Calculated using TAS Retrieval

McMullen Creek Market Charlotte, NC	1.00 Mile Radius	3.00 Mile Radius	5.00 Mile Radius	
Current Year Demographics				
Current Population	12,280	74,222	204,757	
Total Daytime Pop	14,811	72,804	216,168	
Workplace Pop	9,934	36,483	104,948	
Average Household Income	\$88,365	\$118,001	\$128,496	
Average Disposable Income	\$69,402	\$82,669	\$90,845	
Total Households	5,568	31,837	83,146	
Median Home Value	\$393,520	\$470,866	\$519,790	
College (4+)	45.9%	51.9%	55.4%	
Total Consumer Spending/Capita (Weekly)	\$387	\$397	\$404	
Population per Household	2.13	2.01	2.47	
% of Households with Children	29.5%	29.4%	32.7%	
2028 Demographic Projections				
Projected Population	10,623	70,368	201,464	
Projected 5 Year Annual Growth Rate (Pop)	-2.9%	-1.1%	-0.3%	



BRIXMOR

Demographic Summary Report

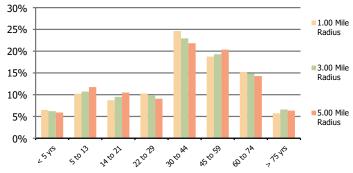
2020 Census, 2023 Estimates & 2028 Projections Calculated using TAS Retrieval

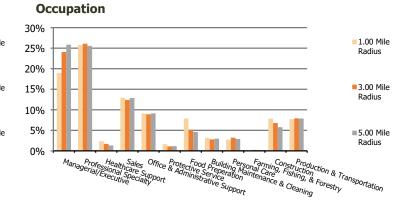
 McMullen Creek Market
 1.00 Mile Radius

3.00 Mile Radius

5.00 Mile Radius







Current Estimated Population	12,280	74,222	204,757
5 2010 Census Population	11,434	45,542	107,719
2000 Census Population	10,422	42,491	92,352
Historical Annual Growth 2000 to 2010	0.9%	0.7%	1.6%
Estimated Annual Growth 2010 to 2023	0.5%	3.8%	5.0%
Projected Annual Growth 2023 to 2028	-2.9%	-1.1%	-0.3%
<u></u>			
Hispanic or Latino Population	20%	17%	16%
Non Hispanic or Latino Population	80%	83%	84%
White	57.7%	59.5%	60.6%
🖁 Black or African American	17.1%	15.0%	12.9%
📽 Asian & Pacific Islander	3.4%	6.5%	8.8%
Other Races	21.8%	19.0%	17.7%

©2022, Trade Area Systems