London Marketplace

London, KY

Demographic Summary Report

30,081

0.6%

2.9%

2020 Census, 2024 Estimates & 2029 Projections Source: Synergos Technologies, Inc

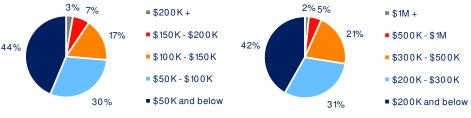
Current Year Demographics	1-Mile Radius	3-Mile Radius	5-Mile Radius	10-Min Drive
Current Population	3,114	17,429	29,234	31,946
Total Daytime Population	6,454	26,141	37,898	40,179
Workplace Population	3,738	13,230	16,269	16,489
Average Household Income	\$69,374	\$74,769	\$77,299	\$74,773
Median Household Income	\$60,127	\$60,974	\$60,517	\$58,595
Total Households	1,330	7,099	11,430	12,466
Median Home Value	\$199,908	\$218,980	\$206,828	\$202,038
College (4+)	21.5%	19.3%	18.0%	18.0%
Total Consumer Spending/Capita (Weekly)	\$393	\$398	\$398	\$397
% of Households with Children	21.6%	23.9%	26.1%	26.0%

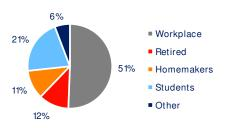
3-Mile Radius Section Detail

Projected Total Growth Rate (5-Yr)

Projected Annual Growth Rate

Projected Population

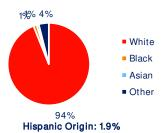




17,940

0.6%

2.9%



32,862

0.6%

2.9%

Household Income

Home Value

3,233

0.8%

3.8%

Daytime Population

Race

