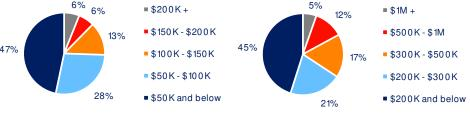
Mobile, AL

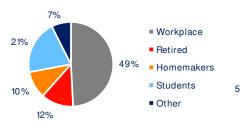
Demographic Summary Report

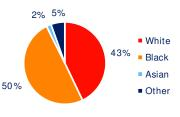
2020 Census, 2024 Estimates & 2029 Projections Source: Synergos Technologies, Inc

Current Year Demographics	1-Mile Radius	3-Mile Radius	5-Mile Radius	10-Min Drive
Current Population	9,094	70,445	161,469	138,126
Total Daytime Population	14,654	94,081	211,682	182,438
Workplace Population	8,730	46,273	87,880	72,794
Average Household Income	\$64,534	\$81,731	\$73,183	\$73,495
Median Household Income	\$48,340	\$55,001	\$49,598	\$48,593
Total Households	4,173	29,738	67,400	57,414
Median Home Value	\$200,605	\$217,350	\$202,552	\$189,678
College (4+)	28.5%	33.5%	30.1%	29.0%
Total Consumer Spending/Capita (Weekly)	\$388	\$400	\$397	\$396
% of Households with Children	24.5%	24.0%	22.1%	23.3%
2029 Demographic Projections				
Projected Population	8,997	69,550	159,608	135,776
Projected Annual Growth Rate	-0.2%	-0.3%	-0.2%	-0.3%
Projected Total Growth Rate (5-Yr)	-1.1%	-1.3%	-1.2%	-1.7%

3-Mile Radius Section Detail







Household Income

Home Value

Daytime Population

Hispanic Origin: 3.6% Race

